

SM35 series

35W single Output Switching Power Supply





Features:

- Universal AC input / Full range
- Withstand 300VAC surge input for 5 second
- No load power consumption < 0.3W
- Miniature size and 1U Low profile
- High operating temperature up to 70 ℃
- Protections: Short circuit /Over load /Over voltage
- Cooling by free air convection
- Operating altitude up to 5000 meters
- Withstand 5G vibration test
- High efficiency, long life and high reliability LED indicator for power on
- 100% full load burn-in test
- 3 years warranty

Specification								
MODEL		SM35-5	SM35-12	SM35-15	SM35-24	SM35-36	SM35-48	
	VOLTAGE RANGE	85~264Vac 120~370Vdc(refer to 'static characteristic')						
N.D. IT	FREQUENCY RANGE	47~63Hz						
	EFFICIENCY(Typ.)	83%	86%	86%	89.5%	89.5%	90%	
INPUT	AC CURRENT(Typ.)	0.7A/115Vac 0.42A/230Vac						
	INRUSH CURRENT(Typ.)	50A/230Vac (cold start)						
	LEAKAGE CURRENT	<0.75mA/240Vac						
	DC VOLTAGE	5V	12V	15V	24V	36V	48V	
	RATED CURRENT	6A	ЗА	2.4A	1.5A	1A	0.8A	
	CURRENT RANGE	0~6A	0~3A	0~2.4A	0~1.5A	0~1A	0~0.8A	
	RATED POWER	30W	36W	36W	36W	36W	38.4W	
	RIPPLE&NOISE(max.)	80mVp-p	120mVp-p	120mVp-p	150mVp-p	200mVp-p	200mVp-p	
ОИТРИТ	VOLTAGE ADJ.RANGE	4. 5~5.5V	10.2~13.8V	13.5~18V	21.6~28.8V	32.4~39.6V	43.2~52.8V	
	VOLTAGE TOLERANCE	±2%	±1%	±1%	±1%	±1%	±1%	
	LINE REGULATION	±0.5%	±0.5%	±0.5%	±0.5%	±0.5%	±0.5%	
	LOAD REGULATION	±1%	±0.5%	±0.5%	±0.5%	±0.5%	±0.5%	
	SETUP, RISE TIME	1000ms,50ms/230Vac 2000ms,100ms/115Vac at full load						
	HOLD UP TIME(Typ.)	30ms/230Vac 12ms/115Vac at full load						
PROTECTION	OVER LOAD	105%~160% rated output power						
		Protection type: Hiccup mode, recovers automatically after fault condition is removed						
	OVER VOLTAGE	5.75~6.9V	13.8~16.2V	18.75~21.75V	28.8~33.6V	43.2~50.4V	55.2~64.8V	
		Protection type: Hiccup mode ,.recovers automatically after fault condition is removed						
ENVIRONIMENT	WORKING TEMP	-30∼+70℃ (Refer to 'derating curve')						
	WORKING HUMIDITY	20~90% RH non-condensing						
	STORAGE TEMP, HUMIDITY	′ -40∼+85℃, 10∼95% RH non-condensing						
	TEMP. COEFFICIENT	±0.03%/°C (0~50°C)						
	VIBRATION	10∼500Hz, 5G 10min./1 cycle, period for 60 min. each along X、Y、Z axes						



SM35 series

35W single Output Switching Power Supply



	Safety standards	Refer to UL62368-1,TUV EN62368-1,CCC GB4943.1					
_		I/P-O/P: 3KVac; 100MΩ / 500Vdc / 25°C / 70%RH					
	Withstand voltage and isolation resistance	I/P-FG: 2KVac; 100MΩ / 500Vdc / 25°C / 70%RH					
		O/P-FG: 0.5KVac; 100MΩ / 500Vdc / 25°C / 70%RH					
	Electromagnetic compatibility emission	Parameter	Standard Test Level / Note				
		Conducted emission	BS EN/EN55032(CISPR32),FCC PART 15 / CISPR22 ,GB9254.1	Class B			
		Radiated emission	BS EN/EN55032(CISPR32),FCC PART 15 / CISPR22 ,GB9254.1	Class B			
		Harmonic current	BS EN/EN61000-3-2,GB17625.1	Class A			
		Voltage flicker	BS EN/EN61000-3-3				
Safety and		BS EN/EN55035		•			
electromagnetic		Parameter	Standard	Test Level /Note			
compatibility		ESD	BS EN/EN61000-4-2 Level 4, 8KV air, L contact, criteria A				
		RF field susceptibility	BS EN/EN61000-4-3	Level 3, criteria A			
	Electromagnetic	EFT bursts	BS EN/EN61000-4-4	Level 3, criteria A			
	compatibility immunity	Surge susceptibility	BS EN/EN61000-4-5	Level 3, 1KV/L-N, 2KV/L/N-FG criteria A			
		Conducted susceptibility	BS EN/EN61000-4-6	Level 3, criteria A			
		Magnetic field immunity	BS EN/EN61000-4-8	Level 4, criteria A			
		Voltage dips and interruptions	BS EN/EN61000-4-11	>95% dip 0.5 periods, 30% dip 25 periods , >95% interruptions 250 periods			
	MTBF	≥760Khrs MIL-HDBK-217F(25°C)					
OTHERS	DIMENSION	78*51*28mm(L*W*H)					
	PACKING	0.18Kg; 60pcs/ 11.8Kg/ 0.58 CUFT					
NOTE	 All parameters NOT specially mentioned are measured at 230VAC input, rated load and 25°C of ambient temperature. Ripple & noise are measured at 20MHz of bandwidth by using a 12" twisted pair-wire terminated with a 0.1uF & 47uF parallel capacitor. Tolerance: includes set up tolerance, line regulation and load regulation. Line regulation is measured from low line to high line at rated load. Load regulation is measured from 0% to 100% rated load Length of set up time is measured at cold first start, Turning ON/OFF the power supply very quickly may lead to increase of the set up time. The ambient temperature derating of 5°C/1000m is needed for operating altitude great than 2000m(6500ft). The power supply is considered a component which will be installed into a final equipment. All the EMC tests are been executed by mounting the union a 360mm*360mm metal plate with 1mm of thickness. The final equipment must be re-confirmed that it still meets EMC directives. 						

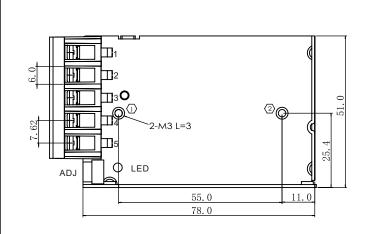


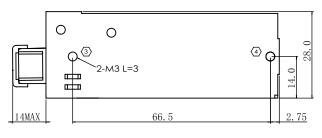
SM35 series

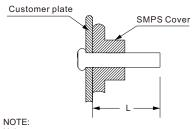
35W single Output Switching Power Supply



Mechanical specification







Unit: mm
ADJ:Output adjustable resistor
Torque:M3, 0.5N • m Max
TOL: ±1.00

Position No.	Screw Size	L max	Torque max	
1-2	M3	3mm	0.4N • m	
3-4	IVIO		0.411 7 111	

Screw Terminal					
Pin No.	Assignment	Pin No.	Assignment		
1	AC/L	4	DC OUTPUT -		
2	AC/N	5	DC OUTPUT +		
3	FG				

